LFFE- Large Full Flat Element



Properties

The standard range of ceramic infrared elements in stock are used in a wide range of industrial and engineering applications such as thermoforming, packaging, paint curing, printing, drying, gluing, sterilisation, roasting etc. They are also very effectively used in infrared outdoor heaters and saunas.

Most plastics and many other materials absorb infrared best in the wavelength range of 2-10 µm, which makes the ceramic heater the most popular radiant emitter on the market.



Technical specification

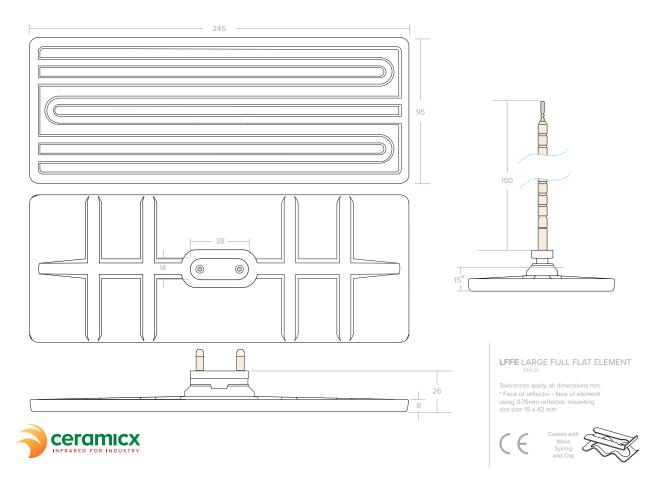
<u> </u>		
Material	Ceramic solid body in white glaze colour with an embedded resistance heating coil	
Heater Voltage	230 V (standard)	
Operating Temperature	Max permissible 750°C	
Useful wave-length range	2 - 10 μm (microns) long wavelength	
Dimensions	245 x 95 x 26 mm	
Average weight	297 g	
Electric connection	100 mm ceramic beaded power leads	
Assembly	Recommended radiation distance from heater is 100mm to 200mm. Mounting slot size oval 15x42 mm Steel wave spring and clip set included	
Recommended Spacing	5mm minimum spacing between elements	
Average operating life	Up to 20 000 hrs depending on conditions	
Standards	CE	
Packaging w x h x d	266 x 110 x 48 mm	

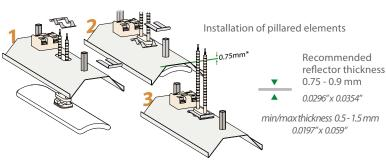




Standard assortment

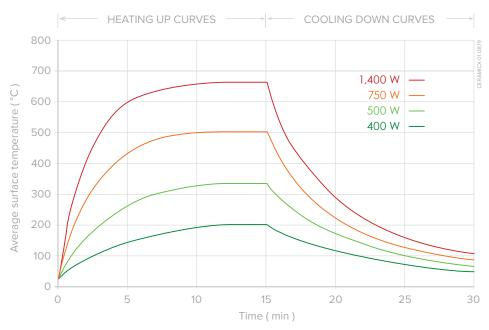
Model	Power	Mean Surface	Max Power
LFFE	W	Temperature °C	Density kW/m²
LFFE 150	150	204	6
LFFE 350	350	338	14
LFFE 650	650	428	26
LFFE 750	750	501	30
LFFE 1400	1400	667	56





Recommended Slot hole size 42 x 15 mm

1.6535"x 0.5905"



LFFE Large Full Flat Element

Heating up and cooling down curves showing average surface temperature taken with an infrared thermometer set at an emissivity of 0.95 (Element mounted in an aluminised steel reflector RAS)